

ALBUQUERQUE POLICE DEPARTMENT – HOMICIDE YTD REPORT
APD, VIOLENT CRIMES DIVISION, HOMICIDE UNIT
APD, REAL TIME CRIME CENTER, CRIME ANALYSIS UNIT
29 JULY 2022



SUMMARY

January 1 – July 29 (8 am)	2022	2021	Percent Change ((2022-2021)/2021) * 100	2021 Total	2020 Total
Year to Date Homicide Victims	73	70	+4%	116	77
Year to Date Negligent Homicide	0	0	0%	0	2
Year to Date Justified Homicide Victims	2	5	-60%	11	5
Year to Date Suspicious Death Victims	5	N/A	N/A	N/A	N/A

HOMICIDE CLEARANCE RATE

91.18% Clearance Rate (includes Homicide and Justified cases solved in 2022)

HOMICIDE VICTIMS MONTHLY COMPARISON

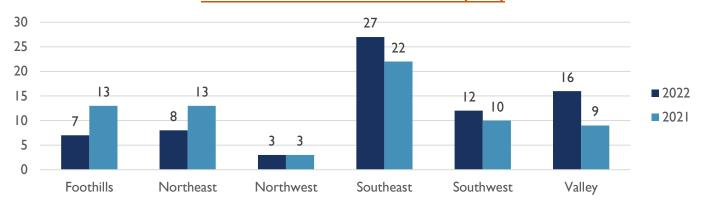




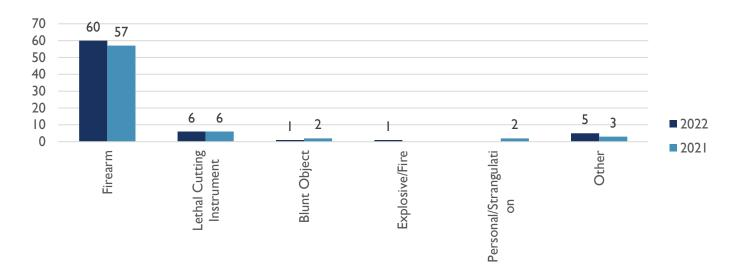
ALBUQUERQUE POLICE DEPARTMENT – HOMICIDE YTD REPORT
APD, VIOLENT CRIMES DIVISION, HOMICIDE UNIT
APD, REAL TIME CRIME CENTER, CRIME ANALYSIS UNIT
29 JULY 2022



HOMICIDE VICTIMS BY AREA COMMAND (YTD)



WEAPONS USED IN HOMICIDE (YTD)

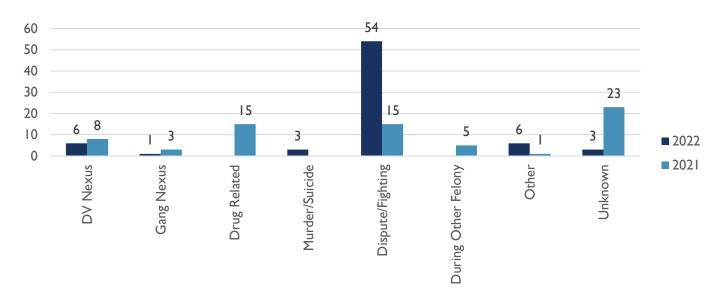




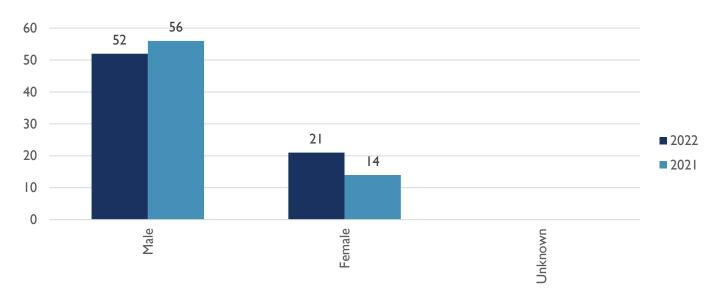
ALBUQUERQUE POLICE DEPARTMENT – HOMICIDE YTD REPORT
APD, VIOLENT CRIMES DIVISION, HOMICIDE UNIT
APD, REAL TIME CRIME CENTER, CRIME ANALYSIS UNIT
29 JULY 2022



HOMICIDE BY CATEGORY (YTD)



GENDER OF VICTIM (YTD)

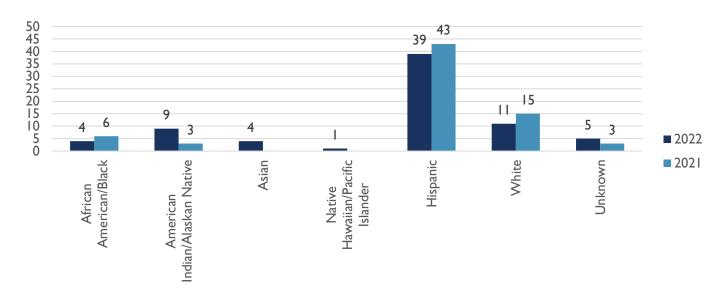




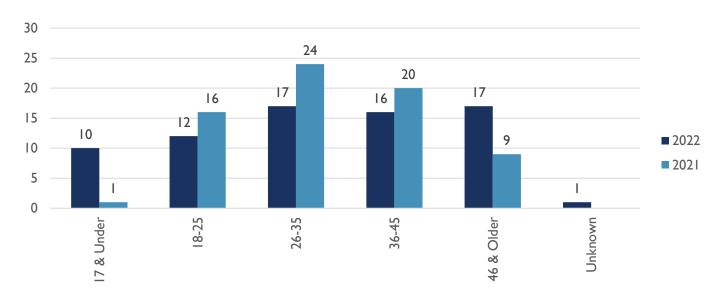
ALBUQUERQUE POLICE DEPARTMENT – HOMICIDE YTD REPORT
APD, VIOLENT CRIMES DIVISION, HOMICIDE UNIT
APD, REAL TIME CRIME CENTER, CRIME ANALYSIS UNIT
29 JULY 2022



RACE OF VICTIM (YTD)



AGE OF VICTIM (YTD)



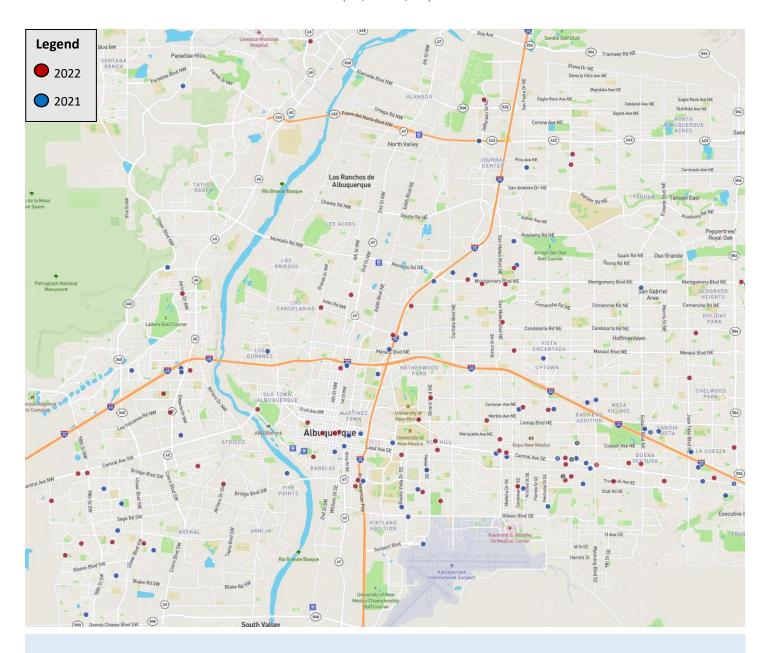


ALBUQUERQUE POLICE DEPARTMENT – HOMICIDE YTD REPORT
APD, VIOLENT CRIMES DIVISION, HOMICIDE UNIT
APD, REAL TIME CRIME CENTER, CRIME ANALYSIS UNIT
29 JULY 2022



YTD HOMICIDE COMPARISON

(01/01-07/29)



All information is subject to change as investigation and cases are developed