Albuquerque Police Department Monthly Use of Force Report

February 2024



Prepared by:

Data Analytics Unit March 15, 2024

Note: This report presents preliminary information from departmental data. All figures in this report are subject to change as additional information becomes available.



Total Use of Force Events - February 2024

This report provides a monthly overview of use of force events involving Albuquerque Police Department (APD) personnel. APD is committed to using force to achieve lawful objectives in instances where use of force is objectively reasonable, necessary, minimal, and proportional given the totality of circumstances (see SOP 2-52: Use of Force – General). When force is not consistent with these standards of conduct (SOP 2-52: Use of Force-General), APD takes corrective actions which may include discipline.

APD's jurisdiction includes the City of Albuquerque which is divided into six Area Commands. In the map below, Southeast Area Command is split into "SE University" and "Southeast". University Area Command is a Pilot Area Command and their force cases are combined with Southeast Area Command in this report.

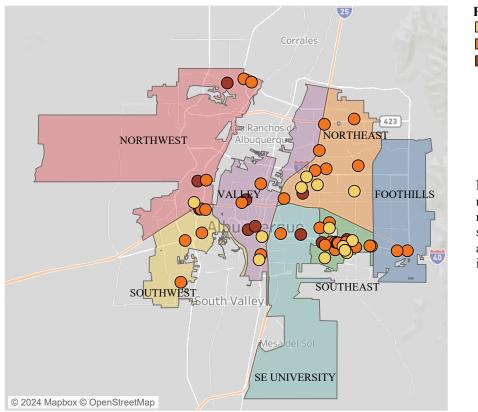
Force is categorized into three levels based on APD policy. For more information on APD's Standard Operating Procedures, see: <u>https://public.powerdms.com/COA</u>

Total Use of Force Cases by Area Command and Level of Force

Force I	level
---------	-------

	Level 1	Level 2	Level 3	Grand Total
Foothills	0	2	0	2
Northeast	5	8	1	14
Northwest	1	3	2	6
Southeast	6	14	3	23
Southwest	0	5	1	6
Valley	2	3	3	8
Out of Area				
Grand Total	14	35	10	59

Locations of Use of Force Cases



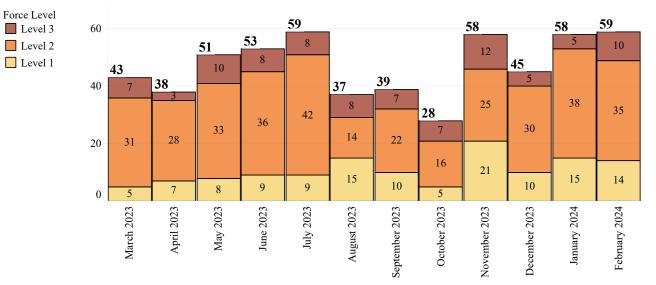


Note: Most force investigations in this report are open investigations since it reflects the previous month of data. As such, figures in this report are preliminary and subject to change as use of force investigations progress.



Use of Force Totals by Month - Past 12 Months

APD tracks use of force data over time to examine trends in use of force. For annual trends, see APD's Annual Use of Force Reports. This page reports monthly totals of all use of force for APD.



Total Uses of Force by Month and Level of Force

Total Uses of Force by Month and Area Command

		March 2023	April 2023	May 2023	June 2023	July 2023	August 2023	September 2023	October 2023	November 2023	December 2023	January 2024	February 2024	Grand Total
Foothills	Level 1	0	1	0	1	1	2	2	2	4	2	2	0	17
	Level 2	2	2	4	3	2	0	6	1	4	2	3	2	31
	Level 3	0	1	0	1	2	0	0	1	0	1	1	0	7
Northeast	Level 1	1	1	2	2	2	2	1	1	8	2	2	5	29
	Level 2	5	6	5	10	10	2	2	2	3	4	7	8	64
	Level 3	1	0	1	1	0	1	1	1	2	1	1	1	11
Northwest	Level 1	1	1	1	0	1	1	1	0	0	0	1	1	8
	Level 2	0	2	3	4	7	2	1	1	0	0	3	3	26
	Level 3	0	0	0	0	0	0	1	3	2	0	0	2	8
Southeast	Level 1	1	0	2	2	3	6	3	1	4	2	6	6	36
	Level 2	11	9	11	12	9	4	5	7	11	13	16	14	122
	Level 3	4	1	5	2	4	3	1	1	4	2	1	3	31
Southwest	Level 1	1	3	2	3	0	3	1	1	1	3	2	0	20
	Level 2	7	6	4	3	4	1	2	2	2	3	7	5	46
	Level 3	1	0	1	3	0	3	0	0	2	0	1	1	12
Valley	Level 1	1	1	1	1	2	1	2	0	4	1	2	2	18
	Level 2	6	4	5	4	10	5	6	3	5	9	3	3	63
	Level 3	1	1	3	1	2	1	4	1	3	1	1	3	22
Out of	Level 1	0	0	0	0	0	0	0	0	1	0	0	0	1
Area	Level 2	0	0	1	0	0	0	0	0	1	0	0	0	2
Grand Tota	.1	43	38	51	53	59	37	39	28	58	45	58	59	568

Use of Force Benchmarked Against Calls For Service and Arrests - February 2024



Officers are required to only use force when necessary to achieve a lawful objective. When officers have more contacts with individuals, it is likely that there will be more uses of force. To control for factors that may contribute to higher or lower uses of force in a given month, this page shows the number of uses of force relative to the number of calls for service and the number of arrests made. For a detailed discussion of the method used on this page, see APD's 2022 Annual Use of Force Report.

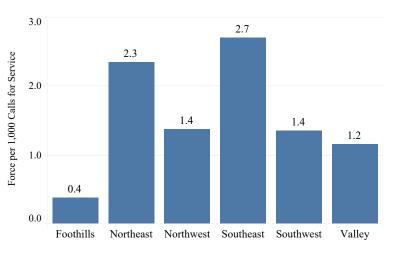
Calls for Service

Total Calls for Service for Area Commands Excludes calls for service where contact with an individual was unlikely, see Annual Use of Force report for full methodology

CAD Calls by Area Command, February 2024

Area Command	Total Force Cases	Total CAD Calls	Force per 1,000 Calls
Foothills	2	5,226	0.4
Northeast	14	5,965	2.3
Northwest	6	4,367	1.4
Southeast	23	8,500	2.7
Southwest	6	4,415	1.4
Valley	8	6,900	1.2

Force Rate per 1,000 Calls For Service



Arrests

sts

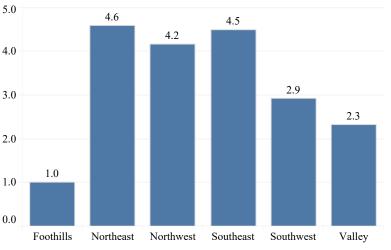
Total Arrests for Area Commands

Arrests include custodial arrests and summonses.

Force per Arrest by Area Command, February 2024

Area		Total	Force Per	Arre
Command	Total Force	Arrests	100 Arrests	7 OC
Foothills	2	198	1.0	er 1(
Northeast	14	305	4.6	e be
Northwest	6	144	4.2	Force per 100 Arre
Southeast	23	513	4.5	
Southwest	6	205	2.9	
Valley	8	343	2.3	
Out of Area	0	14	0.0	

Force Rate per 100 Arrests

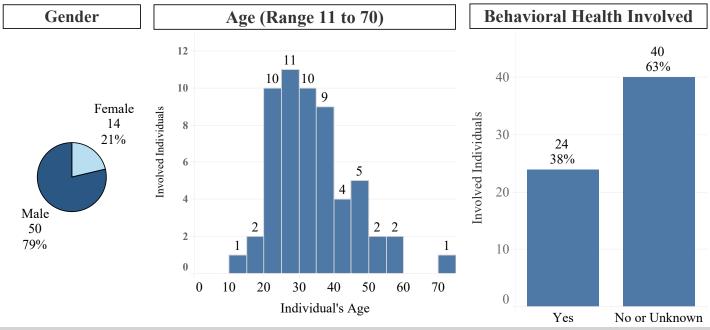




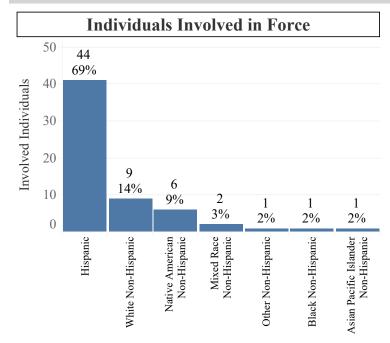
Demographics of Individuals Involved in Force -February 2024

APD records information about individuals involved in use of force incidents. Citizen information is based on what the individual reported or, if not reported by the individual, on the investigators observations on scene and through review of body-worn camera video. Information may change as investigations progress.

Note: Totals on different characteristics may differ due to missing values being excluded.



Race and Ethnicity



Force Rate per 10	0 Arrests	s, Februa	ry 2024
Race/Ethnicity	Total Force	Total Arrests	Force Rate per 100 Arrests
Hispanic	44	690	6.4
White Non-Hispanic	9	617	1.5
Black Non-Hispanic	1	127	0.8
Native American Non-Hispanic	6	193	3.1
Asian Pacific Islander Non-Hispanic	1	13	7.7
Unknown	3	124	2.4



Final Call Types and Types of Force Used - **February 2024**

Officers are dispatched to calls for service and the original and final type of call for service are tracked. The table on the right shows the final call types for all calls involving force during the month.

Below, the total number of force applications for each type of force is shown. In any single force case, multiple officers are usually involved and each time a force technique is used, it is counted. For instance, if three officers were involved in a takedown technique with one person, that would be counted as three applications of an "Empty Hand: takedown".

Deadly	Firearm - OIS	2				
Empty Hand	Empty Hand: control					94
	Empty Hand: takedown			47		
	Empty Hand: leg sweep	5				
	Empty Hand: strike	1				
Less Lethal	ECW	8				
	40mm	7				
	ECW: miss	2				
	Beanbag	1				
Show of Force	Rifle: pointing	7				
	Handgun: pointing	7				
	ECW: Painting	4				
	40mm: pointing	3				
	Shotgun: pointing	1				
	ECW: Pointing	1				
	Beanbag: pointing	1				
Supervisory Orders	Ordered Force	3				
olucis	Authorized Deployment	3				
Factical	Tri-chamber	6				
	OC CS Ferret	4				
	NFDD	1				
	K9 Apprehension - Bite	1				

Final Call Types Associated with Force Events				
Armed Rob Comm	3			
Armed Rob Indiv	1			
Auto Theft	3			
Behavioral Health	2			
Burglary Comm	1			
Disturbance	8			
Drunk driver	2			
Family dispute	9			
Onsite Suspicious Person/Vehicle	8			
SWAT	3			
Shoplifting	1			
Suicide	3			
Suspicious Person/Vehicle	4			
Traffic Stop	2			
Wanted person	7			
traff acc no inj	2			
Grand Total	59			

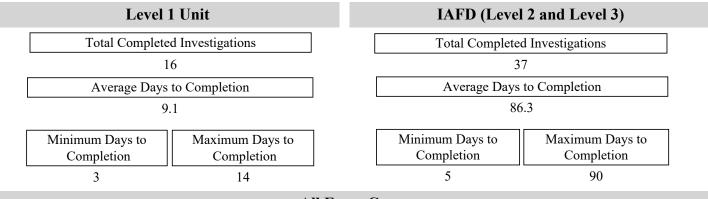
During February 2024, there were 59 Force Cases with a total of 209 Force Applications.



Completed Force Investigations - February 2024

APD has two processes for force investigations based on the level of force. Level 1 force is investigated by the Level 1 force investigation unit. The Level 1 unit is required to complete investigations within 24 days (if all extensions are requested and approved).

Level 2 and Level 3 force are investigated by the Internal Affairs Force Division (IAFD). IAFD also investigated any Level 1 force where a Lieutenant or above was involved or Level 1 force if another person at the same event had a higher level of force used. These investigations must be completed within 90-days. All force investigations are investigated to determine whether the actions of the officer(s) involved were consistent with department policy.



All Force Cases

APD strives to only use force that is objectively reasonable, necessary to achieve lawful objectives, and proportional to the resistance from the individual involved, and minimal based on the totality of the circumstances. APD uses a preponderance of evidence standard to determine whether the force met policy requirements. After investigation, force is deemed in policy when every force technique is used correctly and was found to be reasonable, necessary, proportional, and minimal as defined in SOP 2-52: Use of Force - General. If any officer's force techniques used were determined to be out of policy, the entire force case or interaction is considered to be out of policy.

