APD Monthly Crime Stats Foothills Area Command



January – September 2023

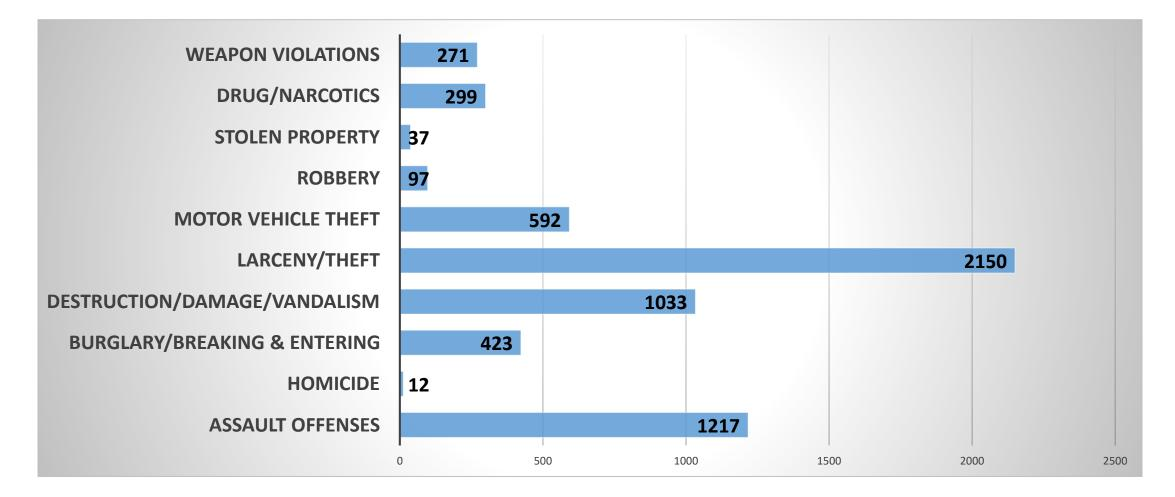
Crime Stats Disclaimer

The Albuquerque Police Department reports is crime statistics using the Federal Bureau of Investigation's National Incident-Based Reporting System, known as NIBRS.

APD sends NIBRS data to the FBI on a regular basis and this data is based on the reports available at that point in time.

The data for this report were obtained from APD's records management system on Nov. 20, 2023. It reflects crime stats from January through August. There is a time delay before publishing the data on APD's web site to allow police reports to be approved by supervisors. The delay allows APD to provide more accurate crime stats to the public. However, the data is still reported on a fixed point of time, and future reports will differ somewhat from these statistics.

Crime Category Totals



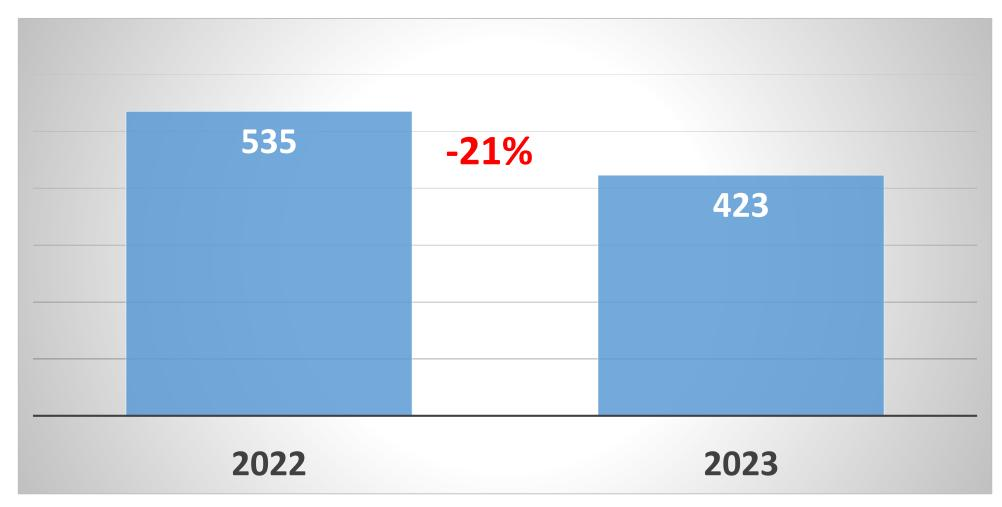
Assault Offenses

1304	
	-7%
	1217
2022	2023

Homicide Offenses

11	9%	12	
2022		2023	

Burglary/Breaking & Entering



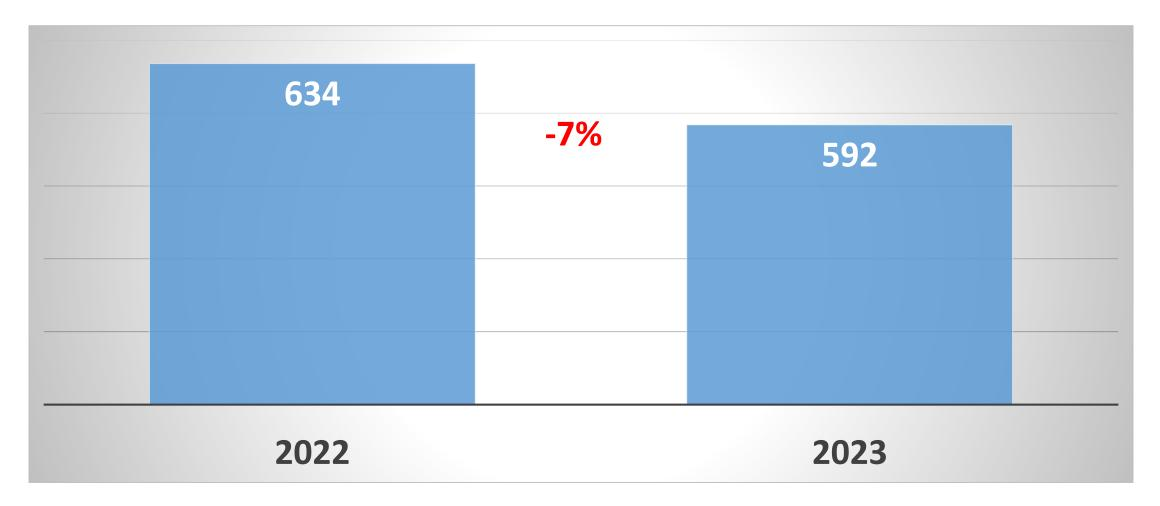
Destruction/Damage/Vandalism

1050	-2%	1033	
2022		2023	

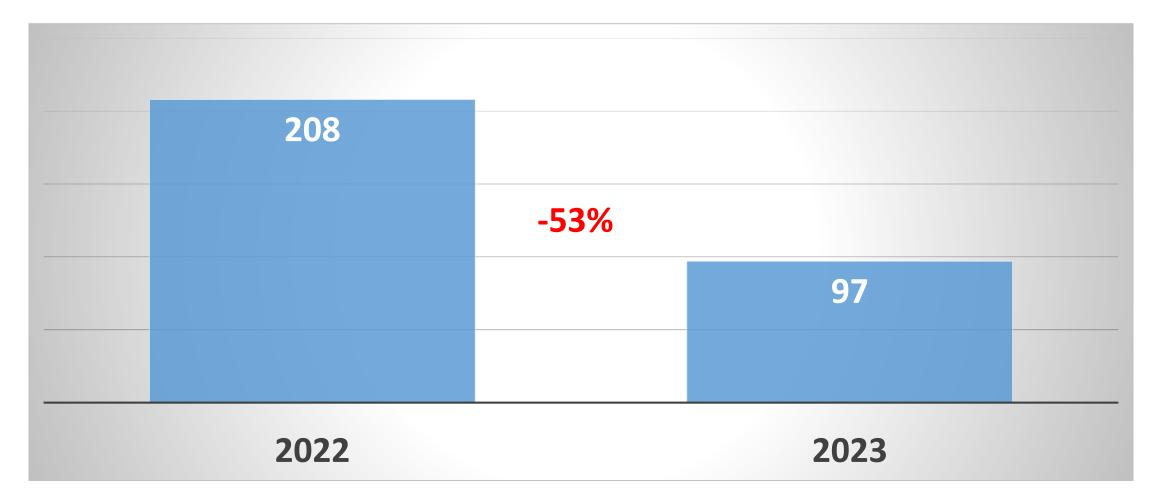
Larceny/Theft Offenses

21	11 2%	2150	
20	22	2023	

Motor Vehicle Theft



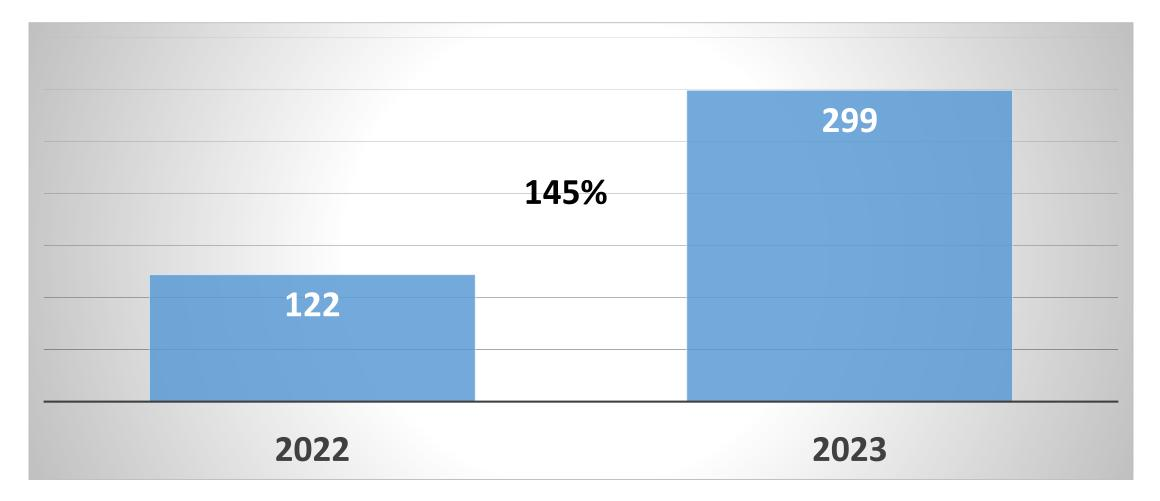
Robbery



Stolen Property Offenses

46	-20%		
	-20/0	37	
			_
2022		2023	

Drug/Narcotic Offenses



Weapon Violations

242	2%	271	
2022		2023	