Air Quality May Report

Volume 2, Number 5 (May 2023) Published Monthly by the Air Quality Program

Contact Information	2
Control Strategies Report	3
Recent Air Quality Data	7
Permitting Report	
Vehicle Pollution Management Report	
Enforcement and Compliance Report	10
Community Engagement Report	11







Contact Information

Air Quality Program Information

City of Albuquerque Environmental Health Department Director - (505) 768-2712

Ambient Air Monitoring (505) 768-1966

• National Ambient Air Quality Standards

Enforcement and Compliance - (505) 768-1972

- Facility Inspections
- Fugitive Dust Control Permit Applications
- Asbestos Abatement Notifications
- Woodburning Exemptions

Permitting - (505) 768-1948

- Review of Permit Applications for Major and Minor Sources
- · Air Dispersion Modeling
- · Open Burn Permits
- Issuance of Health Alerts (smoke, dust, and ozone)
- Weather Forecasting for Special Events (i.e.
 Balloon Fiesta and Senior Olympics)

Control Strategies - (505) 768-2660

- Air Quality Planning
- Air Quality Regulation Development
- State Implementation Plan Development
- · Air Quality Control Board Support

Quality Assurance - (505) 768-1966

- · Reporting to EPA
- Review & Data Validation
- Air Quality & Seasonal Pollen Trends Analysis

Vehicle Pollution Management - (505) 764-1110

- Vehicle Emissions Testina
- Station Certification
- Inspector Training
- Failed Test Resource Center
- Smoking Vehicles

Public Health Initiatives—311

- Air Quality Complaints
- · Outdoor Air Quality

Albuquerque-Bernalillo County Air Quality Control Board Members

Maxine Paul (City), Chair Kitty Richards (County), Vice Chair Judy Calman (County) Dr. Elis Eberlein (City) Dr. Joseph Galewsky (City) Dr. Johnnye Lewis (County) Lauren Meiklejohn (City)

Board Contact Information

Anita SdeArmijo, Board Liaison (505) 768-1915 airboard@cabq.gov

Control Strategies Report

Regulatory Updates

On April 12, 2023, EPA announced proposed rules establishing new multi-pollutant emissions standards for model year 2027 and later light- and medium-duty vehicles, and new greenhouse gas emissions standards for model year 2027 and later heavy-duty trucks. According to EPA, the proposed multi-pollutant emissions standards for light- and medium-duty vehicles, which would phase in over model years 2027 through 2032, would significantly reduce emissions of greenhouse gases (GHG) from passenger cars, light trucks and medium-duty vehicles, which account for over 50 percent of GHG emissions from the transportation sector. The proposed GHG emissions standards for heavy-duty trucks, which would also phase in over model years 2027 through 2032, would significantly reduce GHG emissions from heavy-duty vocational vehicles (e.g., delivery trucks, refuse haulers and buses) and tractor-trailer trucks, which account for another 25 percent of GHG emissions from the transportation sector. The proposed rules would also reduce emissions of smog- and soot-forming particulate matter, nitrogen oxides (NOx), and volatile organic compounds (VOCs) from affected light-, medium- and heavy-duty vehicles.

EPA held a virtual public hearing on the proposed heavy-duty GHG emissions standards on May 2-3 and is accepting public comments on the <u>proposed rule</u> through June 16. EPA is also holding a virtual <u>public hearing</u> on the proposed light- and medium-duty multipollutant emissions standards on May 9-10 (and possibly May 11) and will accept public comments on the <u>proposed rule</u> for 60 days after it is published in the Federal Register.

Pending State Implementation Plan (SIP) Submittals

Since the April report, there has been no change in status regarding EHD's and NMED's pending good neighbor SIP certifications for the 2015 ozone NAAQS. EPA continues to evaluate these SIP submittals and has until June 1, 2024 to approve them or issue a federal implementation plan (FIP).

Upcoming SIP Submittals

Since the April report, there has been no change in status regarding EHD's and NMED's upcoming regional haze SIP submittals. EHD and NMED continue to work collaboratively on their respective regional haze SIP elements for the second planning period. Once submitted, EPA will have until September 29, 2024 to approve the plans or issue a FIP.

Other Upcoming Submittals

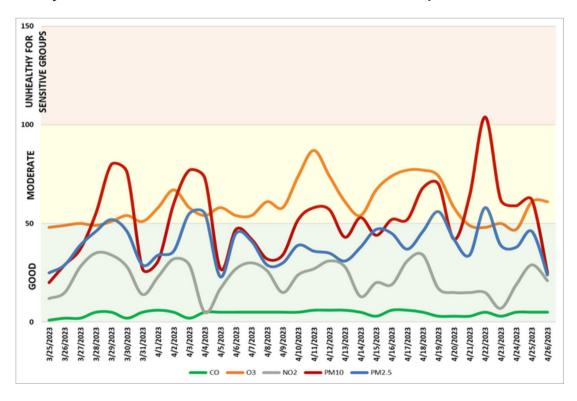
Since the April report, there has been no change in status regarding EHD's development of a mitigation plan for windblown dust pursuant to the 2016 Exceptional Events Rule. EHD has until May 2024 to submit its plan to EPA.

Recent Air Quality Data

Air Quality Index (AQI) values indicate how clean or polluted ambient air is. The higher the value, the greater the level of air pollution and the greater the health concern. "For each pollutant an AQI value of 100 generally corresponds to an ambient air concentration that equals the level of the short-term national ambient air quality standard for protection of public health." AirNow, Air Quality Index (AQI) Basics. This allows reporting on an easily understandable direct comparison measure for all pollutants instead of individually based on national ambient air quality standards, which have differing forms and averaging times.

The AQI in Bernalillo County is measured for five nationally regulated air pollutants: Carbon Monoxide (CO), Ozone (O3), Nitrogen Dioxide (NO2), Coarse Particulate Matter (PM10), and Fine Particulate Matter (PM2.5). <u>Learn more and see the Daily Air Quality Update</u>.

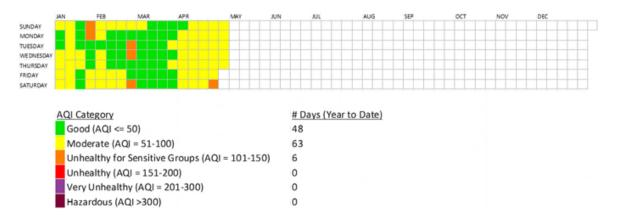
Daily AQI Values for Individual Pollutants, March 25 - April 26, 2023



Recent Air Quality Data Continued

To put the recent AQI data shown in the graph above in a broader context, an AQI tile plot for calendar year 2023 is provided below. Each tile (square) in the plot represents one day of the year and is color-coded based on that day's highest daily AQI value for all pollutants, at all monitoring stations. AQI values in the good (green) and moderate (yellow) categories are below the national ambient air quality standards and generally considered satisfactory. Beneath the plot is a summary of the number of days that the highest daily AQI value was in each of the six AQI categories.

Highest Daily AQI Values, 2023



It is important to recognize that air quality changes not just from day to day but from hour to hour, and short-term spikes in pollutant concentrations sometimes occur that are not visible in the daily AQI values shown in the graph and tile plot above. For example, during the spring months, high wind events can cause short-term spikes in PM10 (coarse particulate pollution) due to windblown dust. An interactive map showing current air quality at all local ambient air monitoring stations is provided on EHD's Air Quality Monitoring web page. Current air quality for the Albuquerque area is also available on EPA's AirNow website, and in the free AirNow mobile app for both Apple and Android devices.

Recent Air Quality Data Continued

Health Alerts Issued

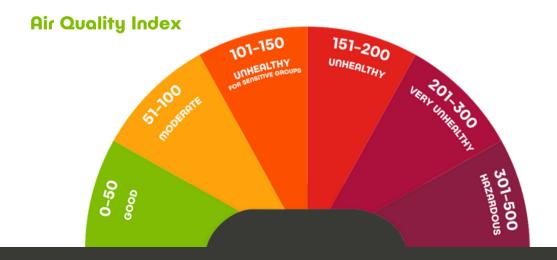
The Air Quality Program issued one health alert for particulate matter during the month of April. Opt-in for real time health alerts via text message by texting "ABQHEALTH" to the number 226787 to opt into the English language list, or "ABQSALUD" to opt into the Spanish language list. These lists are intended for general health alerts that may affect the entire community, at a high priority level, including high levels of air pollutants, including smoke, blowing dust, and ozone.

DART (Data Acquisition in Real Time) Monitoring

EHD recently received a report from EPA on the DART monitoring trial conducted by EHD, EPA, and NMED last year. EHD will provide an update in a future Air Quality Program Report.

Mobile Air Quality Monitoring Trailer

EHD's mobile monitoring trailer, currently parked in the San Jose neighborhood, is fully online and monitoring for VOCs, criteria pollutants, and organic black, brown, and total carbon. EHD continues to evaluate how to make the data from the trailer publicly available. The quantity of raw data makes it difficult to present in a comprehensive and meaningful way, in particular the VOC data. Once EHD determines how best to provide the data, it will provide an update in a future Air Quality Program Report. Learn more about the trailer and why it is located in the San Jose neighborhood.



Air Quality Permitting Report

Links to pending applications for new or modified stationary sources of air pollution and a list of applications under preliminary review and not yet deemed administratively complete are available here.

Sign up to receive public notices regarding pending applications for construction and/or operating permits by electronic mail <u>here</u>.

Permit Applications Received

In the month of April, the Permitting Division received the following applications that are subject to 20.11.39 NMAC for Permit Waivers and Air Quality Notifications, and public notice as stated in 20.11.41.14(B)(3) NMAC for Air Quality Construction Permits and 20.11.42.13(B)(1) NMAC for Title V Operating Permits:

- 1029-M2-2TR Solaero Technologies Corporation
- 0444-M6 Sumco, Albuquerque Division
- AR0499-RN2 PNM
- 3499-AQN01 Maverick Yale Blvd.
- 1638-M3-1AR Shriver Redi-Mix LLC
- 0788-AQN01-1AR ABQ Sunport 11

Update on Certain Applications Under Review

Tempur-Pedic (#1729-M6)

The permit application was deemed administratively complete. The public comment period is April 21, 2023 to May 21, 2023. The Permitting Division is working on the technical documents for this application.

GCC Rio Grande (#3469)

The permit application was deemed administratively complete. The public comment period is April 22, 2023 to May 22, 2023. The Permitting Division is working on the technical documents for this application.

Western Refining Terminal (#0051-M3)

The permit application was deemed administratively complete. The public comment period is April 28, 2023 to May 28, 2023. The Permitting Division is working on the technical documents for this application.

Curia NM (#1097-M5)

The permit application was deemed administratively complete. The public comment period is April 29, 2023 to May 29, 2023. The Permitting Division is working on the technical documents for this application.

Air Quality Permitting Report Continued

Permits Issued in April

- 3488-AQN01 Intermountain Health Ventures
- 3489-AQN01 Allsup's Store #102460
- 3498-AQN01 AT&T
- 3497-AQN01 Defense Threat Reduction Agency
- 3494-AQN01 Fire Station 38
- 3493-AQN01 NMDOT District Three
- 3491-AQN01 Nutex Health Wymont ER & Hospital
- 1960-AQN01 7601 Los Volcanes Rd. NW Unit C
- 3496-AQN01 Element Hotel

Vehicle Pollution Management Report

Program Operations:

The Vehicle Pollution Management Division (VPMD) is responsible for the Vehicle Emissions Inspection and Maintenance Program for the Bernalillo County area. For calendar year 2023 through the end of March, our program has conducted 66,442 vehicle emissions inspections, VPMD's failed test resource center has performed 2,023 retests of certified failed tests, and our training program has certified 130 new and recertifying emissions inspectors.

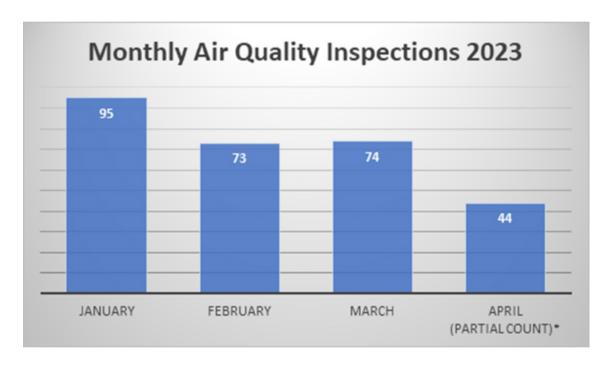


Enforcement and Compliance Report

In the past month, the Air Quality Program issued one Notice of Violation (NOV). The Program did not settle any NOVs during the past month.

Below is a graph showing the number of inspections performed over the past 4 months. Additional information regarding what sites were inspected and when, can be found <u>here</u>.

Search inspection records by facility name or address here.



*In order to provide the Air Program Report to the Air Board a week in advance of its monthly meeting, the Program must begin compiling the data and drafting the report before the preceding month has ended. As a result, the number of inspections shown for April is only a partial count and does not include inspections performed at or near the end of the month. A complete tally of April inspections will be provided in next month's Air Program Report.

Community Engagement

During the month of April 2023, the final 2 community air quality monitors were installed in community gardens as part of the Health Equity Council's Neighborhood Food Hub Project, funded by an EPA Environmental Justice Small Grant. An additional ozone monitor will be installed at one of the existing sites by the end of May. The community air quality monitor host sites have all been provided the link to view the monitor data online. Data will be collected through May 2024 and the Health Council will work with community sites to analyze the data and determine next steps based on their findings- such as, submitting recommendations to grow this small project into a broader community-led air quality monitoring project. Sometime in late summer/early fall 2023, community partners will gather for an environmental health and justice workshop around the impact of community gardens on soil health, air quality and heat index values. The City of Albuquerque, Environmental Health Department, Air Quality Program is thrilled to partner with the Health Council and host sites to get this project implemented.





Le Jardin Verde and Loma Linda Community Center community gardens